### The State Life Insurance Company®



You are only one choice away from changing your life and the lives of those you love.



ICC21 PM-1228 PM-1228

## Facing the issue – What is long-term care?\*

1	2	3	
Referred to as custodial care, long-term care, or extended health care	Not necessarily nursing home care — most prefer home health care if given the option	Requiring assistance with activities of daily living (ADLs) — or a severe cognitive impairment.	
		Bathing Transferring Eating Toileting Dressing Continence	

The goal of long-term care is not to cure an illness, but to give an individual an optimal level of functioning. Long-term care includes a variety of medical, social, personal, supportive and specialized services needed by those who have lost some capacity for self-care because of a chronic illness or disabling condition.

\* In OR convalescent care

### National average cost of care in 2020

Adult Day Health Care	\$1,603 month / \$19,236 annual
Addit Day Health Cale	φ1,003 ΠΟΠΠ17 φ19,230 aπτυαί

Assisted Living Facility \$4,300 month / \$51,600 annual

Homemaker Health Aide\$4,576 month / \$54,912 annual

Nursing Home Care – *semi-private room* \$7,756 month / \$93,072 annual

Nursing Home Care – private room

\$8,821 month / \$105,852 annual

Source: Genworth 2020 Cost of Care Survey https://www.genworth.com/aging-and-you/finances/cost-of-care.html. 02/12/21



**3.7 years**<sup>1</sup> Average length of LTC need for Women

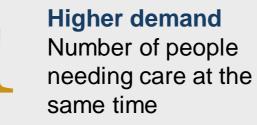
**8** years<sup>2</sup>

Average length of LTC event for an Alzheimer's diagnosis

**1.** "How Much Care Will You Need?" LongTermCare.gov. U.S. Department of Health and Human Services. https://longtermcare.acl.gov/the-basics/howmuch-care-will-you-need.html. Last modified 10/15/2020. **2.** Alzheimer's Association. 2020 Alzheimer's Disease Facts and Figures. Alzheimer's Association. https://www.alz.org/media/Documents/alzheimers-facts-and-figures.pdf

Company	Largest claim (Male)	Total cost	Largest claim (Female)	Total cost
1	14 years, 2 months	\$2,276,381	16 years, 6 months	\$2,329,333
2	19 years, 3 months	\$2,205,800	15 years, 4 months	\$2,636,417
3	16 years, 2 months	\$2,091,083	9 years, 10 months	\$1,727,594
4	15 years, 8 months	\$1,700,000	14 years, 6 months	\$2,000,000
5	14 years, 3 months	\$1,461,256	11 years, 7 months	\$2,012,385
6	15 years, 4 months	\$1,413,934	15 years, 6 months	\$1,499,601
7	13 years, 2 months	\$1,179,502	18 years, 1 month	\$1,316,417

Source: http://www.aaltci.org/long-term-care-insurance/learning-center//ltcfacts-2019.php#2019end. November 2019

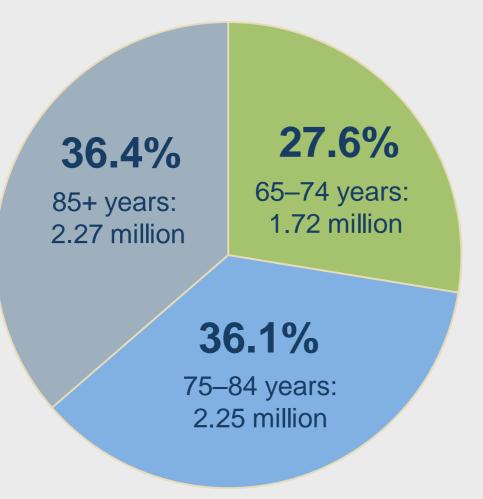


Longer life spans Life expectancy increases can result in higher costs

**Family dynamics** Who is providing care now?

Gove What availa

**Government** What programs will be available? Who will qualify?



Number and ages of people 65 or older with Alzheimer's Dementia, 2021

Source: <u>https://www.alz.org/media/Documents/alzheimers-facts-and-figures.pdf</u>, page 19, 2021. Percentages do not total 100 due to rounding.

## 6.2 million

Americans age 65+ that have Alzheimer's disease in 2021

# 12.7 million

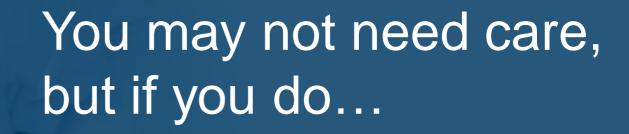
Americans 65+ projected to live with Alzheimer's by 2050

**Source:** 2021 Alzheimer's Disease Facts and Figures. Alzheimer's Association. https://www.alz.org/media/Documents/alzheimers-facts-and-figures.pdf. Published 2021.

**70%** An American turning 65 today has an almost 70% chance of requiring LTC services in their lifetimes.

20% And of those needing care, 20% will need it for longer than five years

Source: https://acl.gov/ltc/basic-needs/how-much-care-will-you-need. Last modified: 02/18/2020



how will it affect your family?

## Potential impact on spouses

### **Emotional impacts:**

- Depression
- Mourning loss of previous life

### **Physical challenges:**

- Excess stress
- Poor sleep, increased blood pressure, weight gain or loss, headaches, etc.
- Trouble physically helping due to size difference

### **Financial impacts**

- Potential decline in retirement assets due to paying for spouse's care
- Budget adjustments due to increased spending on long-term care monthly bills

## Potential impact on adult children

### **Emotional impacts:**

- Caregivers may suffer from increased depression and stress.
- More likely to have substance abuse or dependence, and chronic disease.
- They describe feeling frustrated, angry, drained, guilty or helpless as a result of providing care.

### **Physical challenges:**

- Caregivers are in worse health.
- Caregivers have lower levels of self-care.

### Lifestyle challenges:

- Potential for marriage strain due to amount of time taking care of parent
- Financial losses due to potentially putting career on hold
- Less time in raising their own children

**Source**: https://www.caregiving.org/caregiving-in-the-us-2020

## Potential impact on siblings

### Lack of model to work together

- Some families may be able to work it out while others struggle
- Siblings may have different ideas about what the parent needs

Tension and resentment — may have fights over caregiving

### Sibling caregiver who lives nearby

### Sibling that doesn't work or needs a place to stay

needs expectations spelled out clearly to avoid fighting

## Potential impact on friends

If you are single and have no family nearby — you'll need to plan.

Who will be designated to care for you and are they ready and able to accept that responsibility?

### Who will look out for you financially?

- Make sure bills for care are paid regularly and on time
- Plans available to handle bill administration

# And if you do need care...

how will you pay for it?



## Finances – three ways to pay



## Impact on income

Most believe they have "plenty of assets".

Isn't a one-time payment

Ongoing monthly bill without an exact end date.

Income to fill this gap?

Long-term care is an *income* problem; not an *asset* problem.

## Impact of self-funding

Liquidate assets faster than intended

Ripple effect on other planning

Spouse with retirement lifestyle less than desirable

Leaving children with little to no inheritance

Not efficient use of tax incentives to leverage own assets

## Tax-free money to help pay



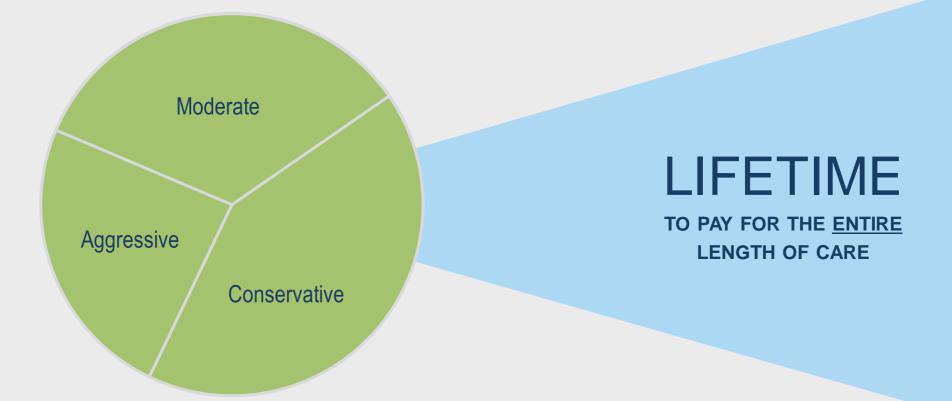
### HIPAA Law of 1996

Gave tax-free use of life insurance death benefit to be used while living for qualifying long-term care expenses.

### **Pension Protection Act of 2006**

Extended the HIPAA Law to certain annuities to be used for long-term care expenses tax-free.

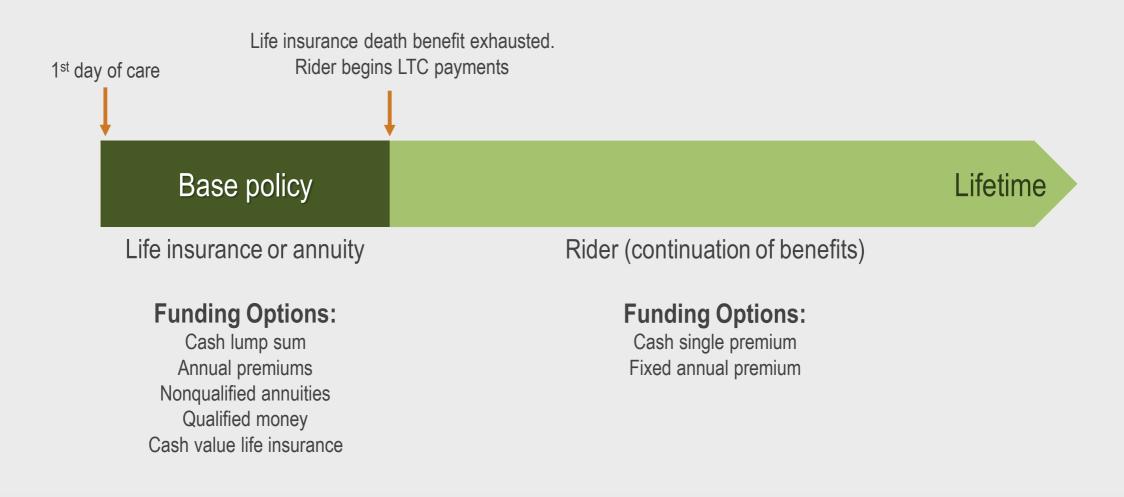
## How asset-based LTC works



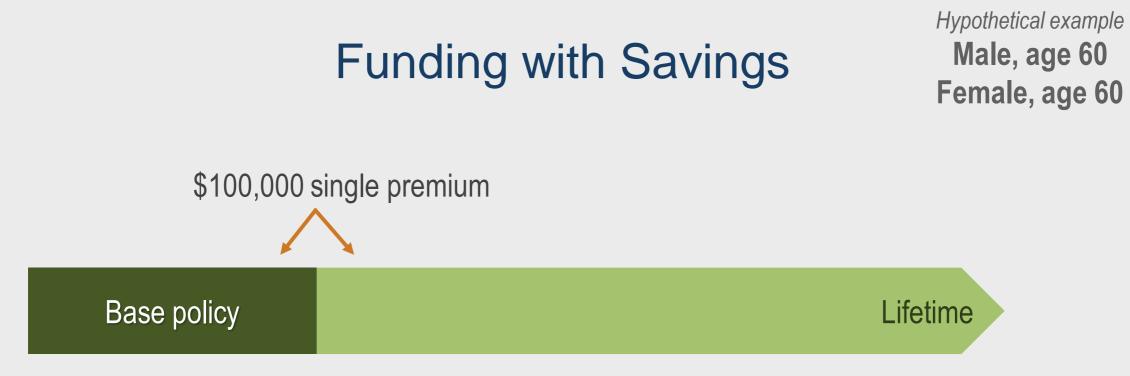
#### Typical portfolio assets:

- Aggressive assets positioned for significant growth with the acceptance of the risk of loss of principal
- **Moderate** assets positioned for some growth with the acceptance of some downside risk
- Conservative assets positioned for conservation of principal often with guarantees

## How asset-based LTC works



# Life Insurance hypothetical examples

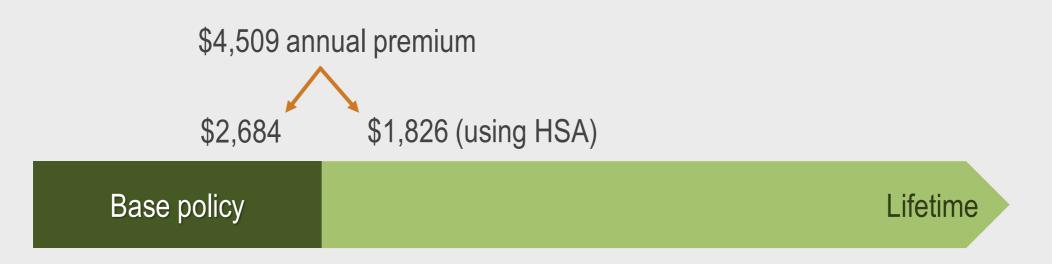


\$40,933 per year EACH — lifetime LTC income to pay for care expenses \$81,866 per year for BOTH — lifetime LTC income to pay for care expenses

Investing \$100,000 @ **40.9%** guaranteed - would generate \$40,933 for lifetime for one Investing \$100,000 @ **81.8%** guaranteed - would generate \$81,866 for lifetime for both

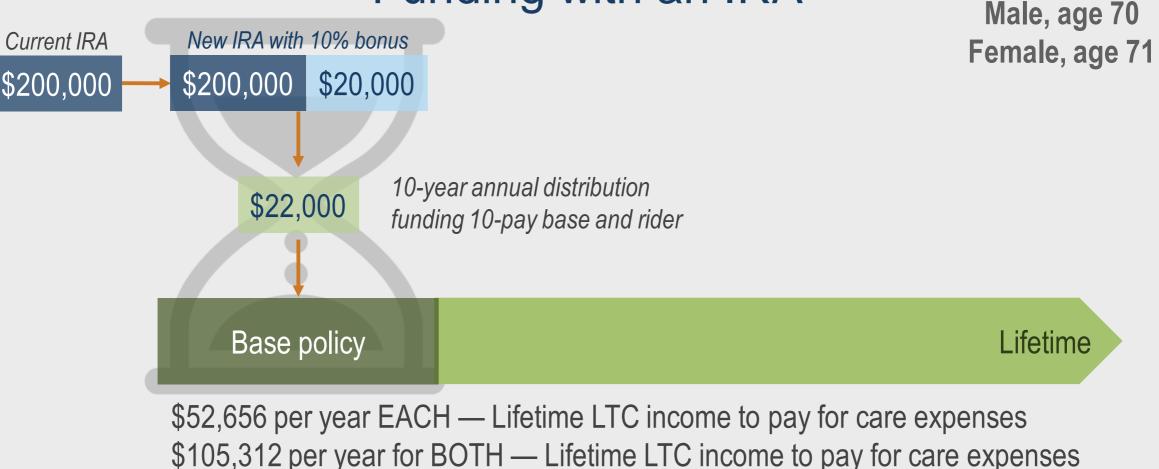
## Funding with Income

Hypothetical example Male, age 49 Female, age 48



\$54,000 per year EACH — Lifetime LTC income to pay for care expenses \$108,000 per year for BOTH — Lifetime LTC income to pay for care expenses

# Funding with an IRA



\*The Annuity Funded Asset Care policy moves money to an IRA annuity. The annuity then pays an upfront bonus that has an income rider which is 1/10th of the annuity value over 10 years. It is a bonus on an annuity and no additional premium is required.

## **ONEAMERICA<sup>®</sup>** is the marketing name for the companies of OneAmerica

Hypothetical example



Annuity hypothetical examples

# Funding with an Existing Annuity

Hypothetical example **Female, age 71** 

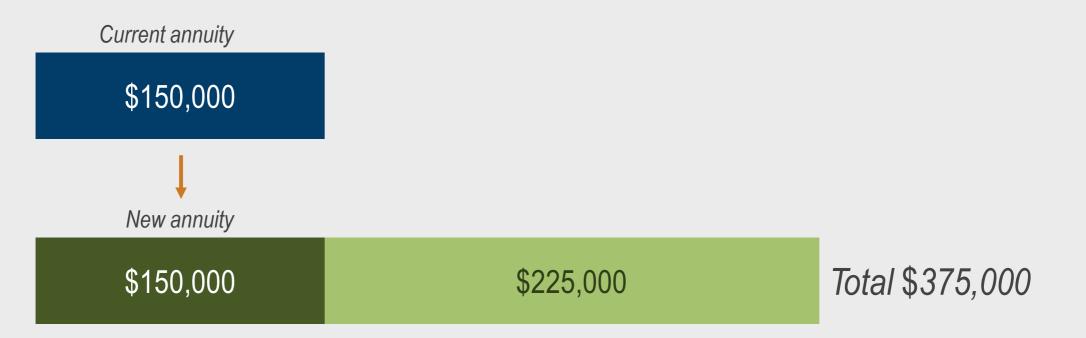


\$59,676 per year — lifetime LTC income to pay for care expenses

Investing \$200,000 @ 29.8% every year would generate \$59,676 for lifetime

# Funding with an Existing Annuity

Hypothetical example Male, age 63



\$6,248 per month — 60 months LTC income to pay for care expenses \$74,976 per year — 5 years LTC income to pay for care expenses

# Funding with an Existing Annuity

Hypothetical example **Female, age 75** 



\$4,209 per month — Lifetime LTC income to pay for care expenses \$50,508 per year — Lifetime LTC income to pay for care expenses

# Fork in the road?


## You have choices!

## Explore your options

## Whatever your plan might be, begin now....

You are only one choice away from changing your life...

and for those you love.



## Let's explore all of your choices today!

[To schedule an appointment, contact:]

- [First Name Last Name]
- [Company Name]
- [Insurance License # [XXX]]
- [Phone]
- [Email]

## Disclosures

Products are issued and underwritten by The State Life Insurance Company<sup>®</sup> (State Life), Indianapolis, IN, a OneAmerica company that offers the Care Solutions product suite. Asset Care Form numbers: ICC18 L302, ICC18 L302 JT, ICC18 L302 SP, ICC18 L302 SP JT, ICC18 R537, ICC18 R538, ICC18 SA39 and ICC18 R540; L302, L302 JT, L302 SP, L302 SP JT, R537, R538, SA39 and R540. Annuity Care and Annuity Care II Form numbers: SA34, R508; SA35; ICC15 SA35, ICC15 R521 PPA ND, ICC15 R521 PPA, ICC15 R522 PPA. Indexed Annuity Care Form numbers: SA36, R529 PPA, R529, R530 PPA and R530; ICC14 SA36, ICC14 R529 PPA, ICC14 R529, ICC14 R530 PPA & ICC14 R530. In ID: SA34, R508; SA35 (ID). Not available in all states or may vary by state.

This is a solicitation of insurance. An insurance agent or insurance company will contact you. To be eligible for benefits, the covered person must be a chronically ill individual with qualified long-term care services provided pursuant to a plan of care prescribed by a licensed health care practitioner. The insurance company will do limited medical underwriting to determine if an applicant(s) is/are eligible for coverage.

## Disclosures

No medical exams are required for the Annuity Care products. Asset Care may require a medical exam depending on age and face amount. The policies and long-term care insurance riders have exclusions and limitations. For cost and complete details of coverage, contact your insurance agent or company. All numeric examples and any individuals shown are hypothetical and were used for explanatory purposes only. Actual results may vary.

State tax withholdings can affect the annuity values and may affect the ability of the annuity to pay the premiums on the whole life policy. Please consult with your financial and/or tax professional to review your state withholding options.

Provided content is for overview and informational purposes only and is not intended as tax, legal, fiduciary or investment advice.

[The contact listed is not an affiliate of the companies of OneAmerica.]

### NOT A DEPOSIT • NOT FDIC OR NCUA INSURED • NOT BANK OR CREDIT UNION GUARANTEED NOT INSURED BY ANY FEDERAL GOVERNMENT AGENCY • MAY LOSE VALUE